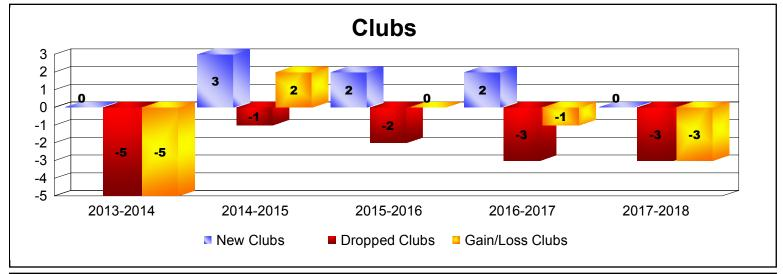
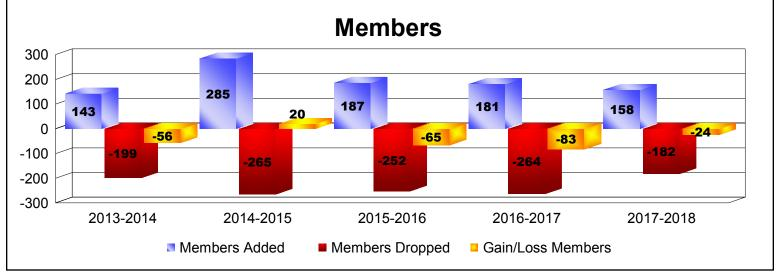
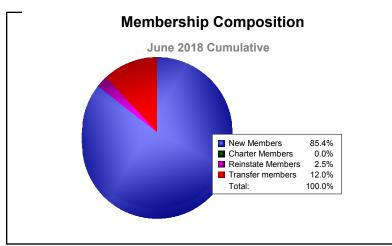
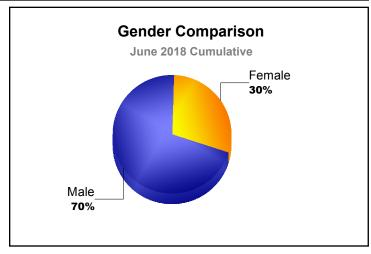
District 103CC As of June 2018 Cumulative

Year	New Clubs	Dropped Clubs	Gain/ Loss Clubs	New Members	Charter Members	Reinstate Members	Transfer Members	Total Member Added	Total Members Dropped	Gain/ Loss Members
2013-2014	0	-5	-5	110	0	7	26	143	-199	-56
2014-2015	3	-1	2	154	77	10	44	285	-265	20
2015-2016	2	-2	0	105	42	8	32	187	-252	-65
2016-2017	2	-3	-1	107	43	14	17	181	-264	-83
2017-2018	0	-3	-3	135	0	4	19	158	-182	-24
Average	1	-3	-1	122	32	9	28	191	-232	-42









MBR0065 Page 1 of 1 8/27/2018 9:22:08AM